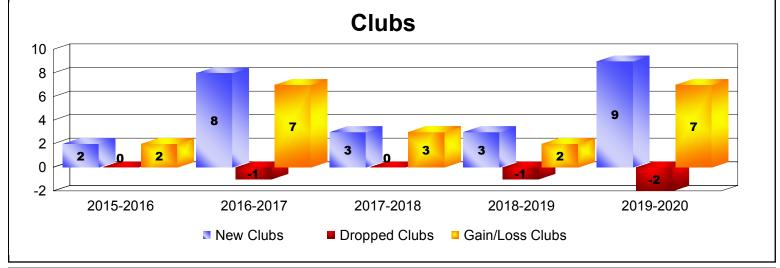
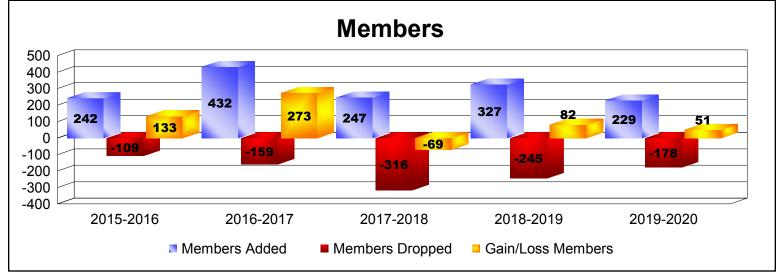
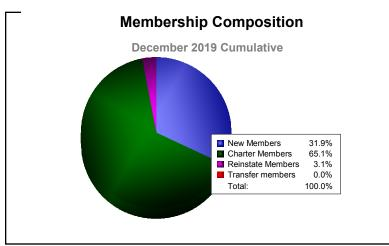
District B 5

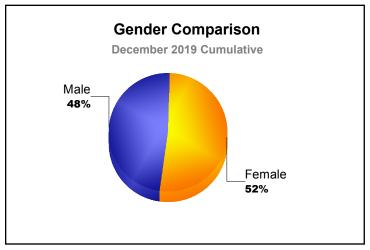
As of December 2019 Cumulative

Year	New Clubs	Dropped Clubs	Gain/ Loss Clubs	New Members	Charter Members	Reinstate Members	Transfer Members	Total Member Added	Total Members Dropped	Gain/ Loss Members
2015-2016	2	0	2	190	50	0	2	242	-109	133
2016-2017	8	-1	7	241	184	4	3	432	-159	273
2017-2018	3	0	3	155	75	12	5	247	-316	-69
2018-2019	3	-1	2	249	71	4	3	327	-245	82
2019-2020	9	-2	7	73	149	7	0	229	-178	51
Average	5	-1	4	182	106	5	3	295	-201	94









MBR0065 Page 1 of 1 1/6/2020 4:35:47AM